Early Childhood Education in Tennessee



In Tennessee, state and federally funded early childhood opportunities served more than 77,847 children and families.

High-quality early childhood education (ECE) is proven to dramatically improve a child's opportunities for a better future - particularly children from low-income families - while offering parents improved job stability and overall economic security. Research has shown an annual 13% return on investment per child through better education, economic, health, and social outcomes. To ensure all children can access high-quality early learning and care, the federal government partners with states to support local efforts and innovations.

Over time, ECE programs have been created to meet the diverse needs of children and families. A 2017 Government Accountability Office (GAO) report found that these programs work in conjunction to benefit those they serve.

Much of the progress at the state and local level has been made possible by strong partnerships with the federal government aimed at expanding access and increasing quality for more children. Many state and community programs are funded exclusively with federal dollars, while others leverage federal funding to create and expand high-quality early learning and care opportunities beyond what is possible with state funding alone. This resource provides a snapshot of what ECE looks like in Tennessee. To learn more about the specific programs referenced, read FFYF's ABCs of Federal Early Learning and Care Funding Streams resource.

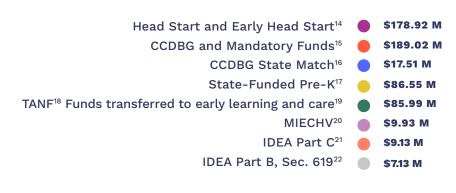
¹ This figure includes beneficiaries of Head Start, Early Head Start, CCDF, MIECHV, state-funded Pre-K, and IDEA Parts B Sec. 619 and C. In some cases, children and families are served by more than one program.

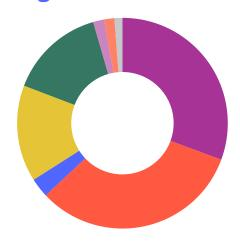
Note: The data and information in this resource relies on reporting from prior to the COVID-19 pandemic.

TENNESSEE QUICK FACTS

Population Under Six ²	520,829
Under Six Living in Poverty ³	14.56%
Children Enrolled in Head Start ⁴	14,805
Eligible Children Served by Head Start ⁵	25.93%
Children Enrolled in Early Head Start ⁶	2,269
Eligible Children Served by Early Head Start ⁷	4.76%
Children Under Six Served by CCDBG and Mandatory Funds ⁸	19,040
Eligible Children Under Six Served by CCDBG and Mandatory Funds ⁹	6.70%
Families Served by the Maternal, Infant, and Early Childhood Home Visiting Program (MIECHV) ¹⁰	1,606
Children Enrolled in State Funded Pre-K ¹¹	17,879
Children Served by the Individuals with Disabilities Education Act (IDEA) Part C ¹²	7,656
Children Served by IDEA Part B, Sec. 619 ¹³	14,592

Federal and State Early Childhood Education Funding in Tennessee





Early Childhood Education and the Tennessee Economy

In Tennessee, there are 296,397 children under age six with all available parents in the workforce.23 In addition to the significant impact of early childhood education on children and families in the short and long term, early learning and care can have an immediate impact on state economies. Access to affordable child care can increase labor force participation and support parents seeking additional education and training, which contributes to higher earnings over an individual's lifetime.

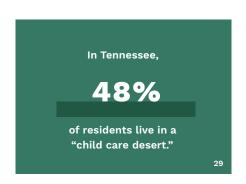
In Tennessee, an estimated **37,479 JOBS** are sustained by the child care sector.

Lack of Supply and High Cost of Care Challenging for Working Families

The cost of care in Tennessee remains a hurdle for many parents who wish to enter or remain in the workforce. Limited access to highquality, affordable child care presents an additional challenge for working families. Simultaneously, the supply of home-based care, which is often the more affordable and flexible option, has decreased since 2010.

\$9,017 is the average annual cost of center-based infant care in Tennessee. 11.5% of the state median income 25, 26

In Tennessee, the child care **ECONOMIC IMPACT OF** 1.67 B



\$6,360 is the average annual cost of home-based infant care in Tennessee. decline in availability of home-based care from 2010 to 2016. 27, 28

U.S. Census Bureau (Census) 3 Ibid. 4 Office of Head Start Performance Indicator Report (PIR) 5 PIR and Census 6 PIR 7 PIR and Census 8 Office of Child Care FY2018 CCDF Data Tables 9 Center for American Progress (CAP) Early Learning in the U.S. 2019 10 Health Resources and Services Administration (HRSA) 11 The National Institute for Early Education (NIEER) - State of Preschool 2019 12 U.S. Department of Education 13 Ibid. 14 Head Start Early Childhood Learning and Knowledge Center 15 Office of Child Care (OCC) FY2019 CCDF Allocations (Based on Appropriations) 16 Ibid. 17 NIEER - State of Preschool 2019 18 Temporary Assistance for Needy Families (TANF) 19 Office of Family Assistance TANF FY2018 Financial Data 20 HRSA 21 ED 22 Ibid. 23 Census 24 Committee

for Economic Development (CED) 25 Child Care Aware of America - The US and the High Price of Care 2019 26 Ibid. 27 Ibid. 28 CED 29 CAP defines "child care desert" as any census tract with more than 50 children under age 5 that contains either no child care providers OR more than three times as many children as licensed child care slots. 30 CED